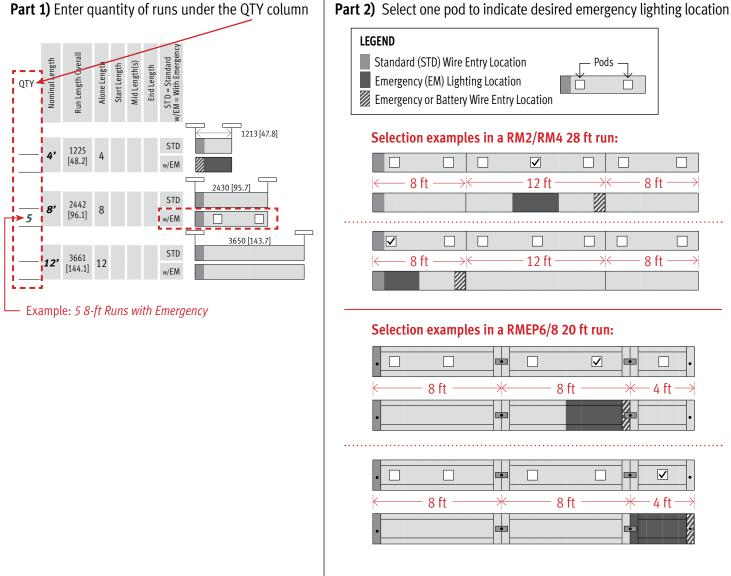
# **Ordering Instructions**

### STEP 1. Complete the QuickShip Part Number



#### **STEP 2. Row Configurations**

Part 1) Enter quantity of runs under the QTY column

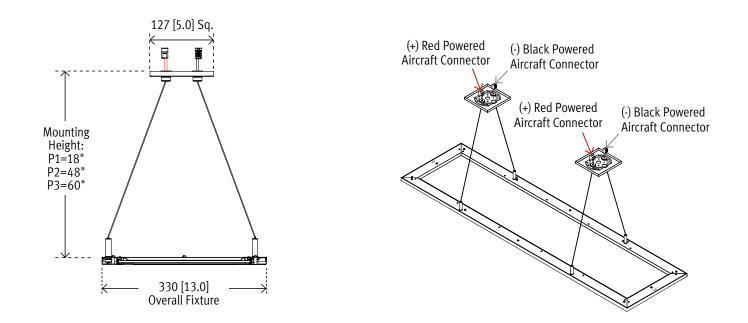


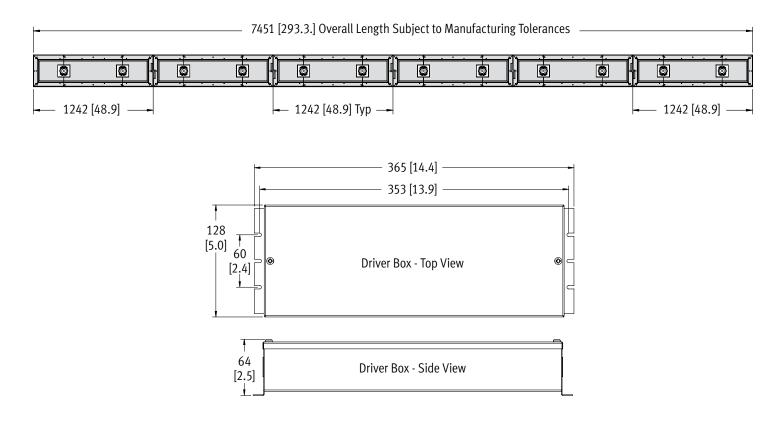
#### **STEP 3. Submit Forms**

Send completed forms to the appropriate inside sales representative.

## **Transform TRA14 Information**


- There is one driver box per fixture. For example, a continuous row with 6 fixtures will have a total of 6 driver boxes.
- Maximum recommended remote mounting distance is 34ft. (18AWG wire at 2% power loss).
- Power over aircraft cable is at each mounting location.
- Transform comes only with Power over aircraft cable.
- Excess power over aircraft cable must not be cut. The Transform will become inoperative if the power over aircraft cable is cut.





## **QuickShip Terms & Conditions**

- 1. Shipment within 10 business days.
- 2. Day one begins next business day after order is entered (order entered as QuickShip is automatically released by the system).
- 3. Order must be designated with "QS" in front of the part number.
- 4. Rail 2, Rail 4 and Stail are available at 3000K and 3500K and 80 CRI.
- 5. Transform is available at 3500K and 80 CRI.
- 6. Dual circuit wiring is available for Rail 2, Rail 4 and Stail.
- 7. All luminaires offered only in standard finishes.
- 8. No integral control options.
- 9. No louvers.
- 10. No changes or cancellations permitted after receipt of order.
- 11. Large orders are subject to review. We will do our best to accommodate.
- 12. Minimum 20 linear feet per order or 5 units of standard runs to qualify for QS program.
- 13. Installing contractor is responsible to ensure that fixture wiring adheres to local codes.
- 14. All other standard Metalumen Terms and Conditions apply.



### **Transform TRA14**

**Direct / Indirect** 



Pendant

<b>Ordering Instructions</b> - please refer to page 4 for detailed Ordering Instructions							
STEP 1. QuickShip Part Number	STEP 2. Row Configurations	STEP 3. Submit Forms					

### STEP 1. QuickShip PART NUMBER

Example Part Number: QSTRA14-2L35K-4-AR-W-L31-P1-1-NR-N

QSTRA14 Series	2L35K Color Temp Le	ngth (	AR Optics	V Fini	-	LL/	1 /Driver Circuitry	Mounting	Voltage	N Controls	R Driver Loc.	N Options
Color Temp	Optics	Light Level (LL) / Driver					Circuitry		Voltage		Controls	
<b>2L35K =</b> 3500K	<b>AR =</b> AccuRay®	Performance at 3500K 0-10V Dimming (Standard)				<b>1</b> = 1 Circuit		<b>1</b> = 120 V		<b>N</b> = None		
Length	Finish	Light		Wattage	Lattage Efficacy	Mountin	g *	<b>2</b> = 277 V		Driver L	ocation	
<b>4</b> = 4 ft	<b>W</b> = White	Level	L1 2399 23 104			P1 = Pendant Aircraft Cable 18"		<b>3</b> = 347 V		<b>R =</b> Remote		
<b>R</b> = Continuous Rows (See p.22)		L2 L3	4639 6749	49 74	94 91		P2 = Pendant Aircra				Options	
		L4	7679	85	90		$P3 = \frac{Pendant Aircra}{60"}$	ft Cable				<b>N =</b> None
	Based on 4ft sections. See a more detailed charts on page 23											

\* Transform comes only with Power over aircraft cable. Excess power over aircraft cable must not be cut. The Transform will become inoperative if the power over aircraft cable is cut.

#### Part 1) Indicate desired quantity of rows under the QTY column

