SOL

in lin


A lighting solution with depth

With an even distribution of light, Sol (SOL) is the perfect way to add ambient lighting and interest to any ceiling. Interesting on its own, scattered across the ceiling or grouped in clusters at various lens depths, Sol adds visually stunning texture and character to create a unique ceiling in your space.

SOL OFFERS THE FOLLOWING INDUSTRY LEADING FEATURES:

- Up to 113 lm/W
- Available with Tunable White
- Adjustable on site, allowing for flush or drops of 2" (or 1"), 4" (or 3") and 6" (or 5")
- Color consistency 3 SDCM





ORDERING LOGIC

Sample part number: SOL-4L35K-22-A2-W-L21-T-3-90

Series/Model	SOL			
Color Temp	4L30K 4L35K 4L40K 4LTUN	3000K 3500K 4000K Tunable White (2700 - 6500K)*		
	90 CRI is available under OPTIONS			
Size	22	2 x 2 ft		
Optics	AF	Acrylic Flush Lens		
	A2	Acrylic 2 Inch Drop Lens (Adjustable to 1 Inch Drop Lens on site)		
	A4	Acrylic 4 Inch Drop Lens (Adjustable to 3 Inch Drop Lens on site)		
	A6	Acrylic 6 Inch Drop Lens (Adjustable to 5 Inch Drop Lens on site)		
Finish	W	White		
Light Level/ Driver	L1 L2 L3	See Performance Summary at 3500K below		
Circuitry	1 B	1 Circuit Emergency Battery Pack		
Mounting	Т	Recessed T-bar		
	Recessed Drywall Mounting Kit is available under OPTIONS			
Voltage	3 4	347V UNV (120 - 277V)		
Controls* / Sensors*	(empty)	None (Leave space empty)		
Options	90 DK22 P (empty)	90 CRI, High R9 Recessed Drywall Kit 2x2 Plenum None (Leave space empty)		

*Consult factory.

PERFORMANCE SUMMARY at 3500K


L = Lumens W = Watts	2 Inch Drop			
E = Efficacy	L	W	E	
L1	2147	19.0	113	
L2	3211	29.0	111	
L3	4293	38.8	111	
Color Rendering (CRI) ¹	80+			
L80 Estimate (h)	≥ 50,000 hrs			

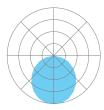
For more information about our new products, please visit www.metalumen.com Metalumen reserves the right to change specifications for product improvement without notice. 20190830

BENEFITS

- Versatile and easy to install
- Improved uniform illumination
- Appealing and unique illuminated edge lines
- Suitable for dry or damp locations

LENS DEPTHS





2 Inch Drop Efficacy: 111 Im/W Lumens: 3211 Wattage: 29.0 93% Down / 7% Up File: SOL-4L35K-22-A2-L2

